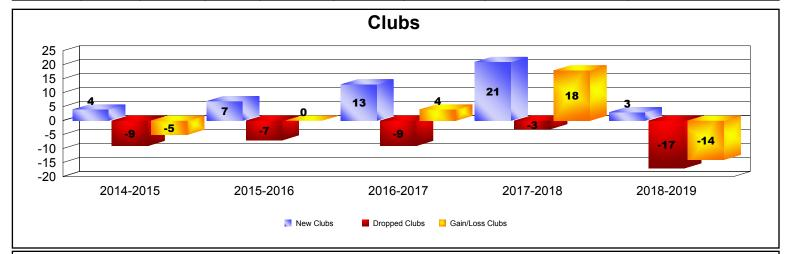
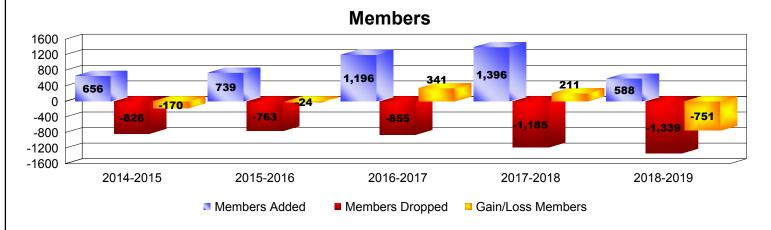
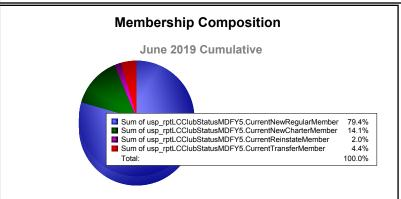
Multiple District O

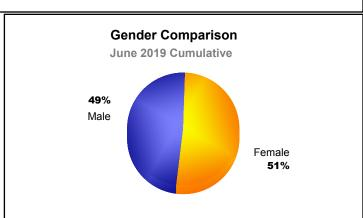
As of June 2019 Cumulative

Year	New Clubs	Dropped Clubs	Gain/ Loss Clubs	New Members	Charter Members	Reinstate Members	Transfer Members	Total Member Added	Total Members Dropped	Gain/ Loss Members
2014-2015	4	-9	-5	500	97	46	13	656	-826	-170
2015-2016	7	-7	0	546	153	24	16	739	-763	-24
2016-2017	13	-9	4	851	315	9	21	1196	-855	341
2017-2018	21	-3	18	810	535	30	21	1396	-1185	211
2018-2019	3	-17	-14	467	83	12	26	588	-1339	-751
Average	10	-9	1	635	237	24	19	915	-994	-79









MBR0065 Page 1 of 1 10/3/2019 3:03:18PM